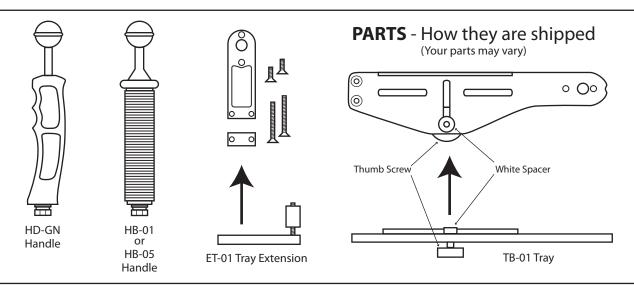
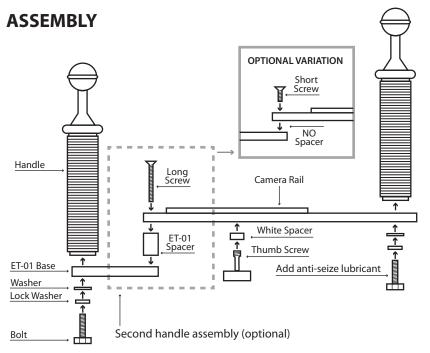
Modular Tray and Handles

DUALMOD-2HB01 - or - OO-MOD-HB-01 - or - variations Modular Tray with HB-05 or HD-GN handles





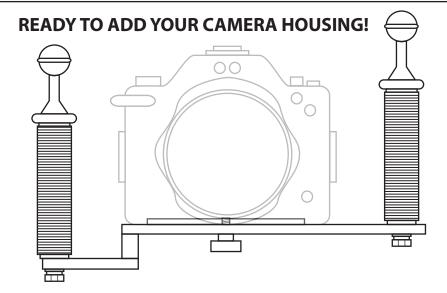
Tools needed:

Phillips screwdriver & adjustable wrench.

Add anti-seize lubricant to all threads going into aluminum.

Proper Camera Attachment:

- **1.** Remove white spacer from the top of the Thumb Screw.
- **2.** Slide Thumb Screw to the end of the slot and unthread from tray.
- **3.** Screw the Thumb Screw into the White Spacer then into the bottom of the tray.
- **4.** Position the camera housing so that the back is against the Camera Rail and tighten.



OPTICAL OCEAN SALES UNDERWATER PHOTOGRAPHY EQUIPMENT

1800 Westlake Ave N., Suite 201, Seattle, WA 98109 1-800-359-1295 Website: www.opticaloceansales.com Email: orders@opticaloceansales.com