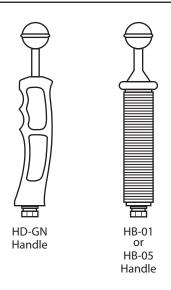
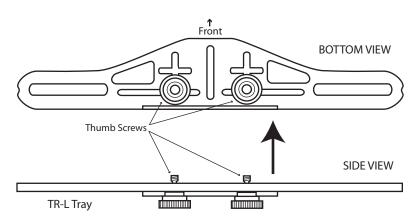
## **TR-L Flat Tray and Handles**

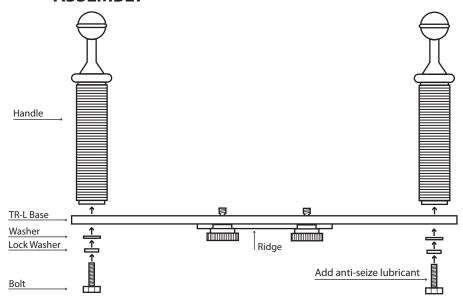
OO-IDAS-TRL--2xHDGN - or - OO-IDAS-TRL-2xHB-05 - or - variations of TR-L Tray with HB-01, HB-05 or HD-GN handles



## PARTS - How they are shipped (Your parts may vary)



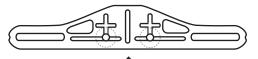




## Tools needed:

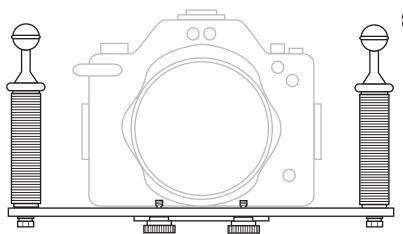
Allen wrench & adjustable wrench.

Add anti-seize lubricant to all threads going into aluminum.



↑ Adjust Thumb Screw to proper position for your housing.

## **READY TO ADD YOUR CAMERA HOUSING!**





Optional: Center section can be flipped over in order to utilize the Ridge (to keep compact cameras with only one screw hole from spinning).



1800 Westlake Ave N., Suite 201, Seattle, WA 98109 1-800-359-1295 Website: www.opticaloceansales.com Email: orders@opticaloceansales.com